



MONO-FACIAL MODULE

RS41-395~410MX-E3

P-Type /Positive power tolerance of 0~+3%/Max module efficiency 20.92%

- Suitable for ground power plants and distributed projects
- Advanced module technology delivers superior module efficiency
 - ·Gallium-doped Wafer·Non destructive cutting ·MBB half-cut
- Excellent power generation performance
 - ·Excellent IAM and Weak light response ·Low temperature ratings ·0.55% linear Power decline
- High module quality ensures long-term reliability

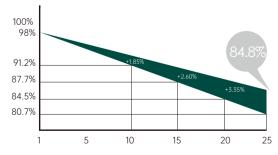
 Strict selected material · Advanced technology · Leading standad
- Ultra-hydrophilic self-cleaning coating techniques

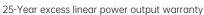
Complete System and IEC Product Certification

IEC 61215(2016), IEC 61730(2016) ISO9001: 2015: Quality Management System ISO14001: 2015: Environment Management System ISO45001: 2018: Occupational Health and Safety Management System















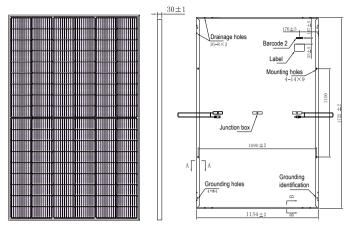






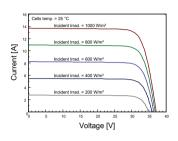


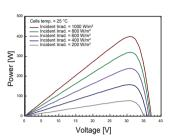




RS41-395~410MX-E3

MONO-FACIAL MODULE





Drawing Only	for Reference
---------------------	---------------

Electrical Characteristics STC	RS41-395MX-E3	RS41-400MX-E3	RS41-405MX-E3	RS41-410MX-E3
Maximum Power (Pmax)	395W	400W	405W	410W
Power Tolerance	0~+5W	0~+5W	0~+5W	0~+5W
Module Efficiency	20.15%	20.41%	20.66%	20.92%
Maximum Power Current (Imp)	12.70A	12.78A	12.86A	12.93A
Maximum Power Voltage (Vmp)	31.10V	31.30V	31.50V	31.70V
Short Circuit Current (Isc)	13.53A	13.63A	13.73A	13.82A
Open Circuit Voltage (Voc)	37.30V	37.50V	37.70V	37.90V

Values at Standard Test Conditions STC(AM1.5, Irradiance 1000W/m, Cell Temperature 25°C)

Electerical Characteristics NMOT	RS41-395MX-E3	RS41-400MX-E3	RS41-405MX-E3	RS41-410MX-E3
Maximum Power (Pmax)	295.2W	298.9W	302.6W	306.4W
Maximum Power Current (Imp)	10.21A	10.26A	10.33A	10.40A
Maximum Power Voltage (Vmp)	28.92V	29.11V	29.30V	29.48V
Short Circuit Current (Isc)	10.92A	11.00A	11.08A	11.15A
Open Circuit Voltage (Voc)	34.82V	35.01V	35.20V	35.38V

 $NMOT (Nominal\ module\ operating\ temperature)\ ,\ Irradiance\ of\ 800W/m,\ AM1.5,\ Ambient\ Temperature\ 20\ ^{\circ}C,\ wind\ Speed\ 1m/s.$

Mechanical Characteristics		
Cell Type	MonoP-Type,182x182(±1)mm,108(6x18)Half-Cut cells	
Glass	3.2mm,High Transmission,Low Iron,Tempered Glass	
Frame	Anodized Aluminum Alloy	
Juction Box	IP68 Rated, With Bypass Diodes	
Dimension	1722×1134×30mm	
Output Cable	4 mm2 (EU),1100 mm,length can be customized	
Weight	22kg	
Installation Hole Location	See Drawing Above	

Packing Information	
Container	40' HQ
Pallets per Container	26
Pieces per Container	936

Characteristics	
Temperature Coefficient of Voc	-0.27%/°C
Temperature Coefficient of Isc	+0.04%/°C
Temperature Coefficient of Pmax	-0.35%/℃
Nominal Operating Cell Temperature (NOCT)	45°C±2°C

Remark:Electrical data in this catalog do not refer to a single module and they are not part of the offer.They only serve for comparison among different module types.

Maximum Ratings	
Operating Temperature	-40°C~+85°C
Maximum System Voltage	1500VDC
Maximum Series Fuse Rating	25A



